

Get the most from your Aetna International benefits – Local Employee Medical Plan

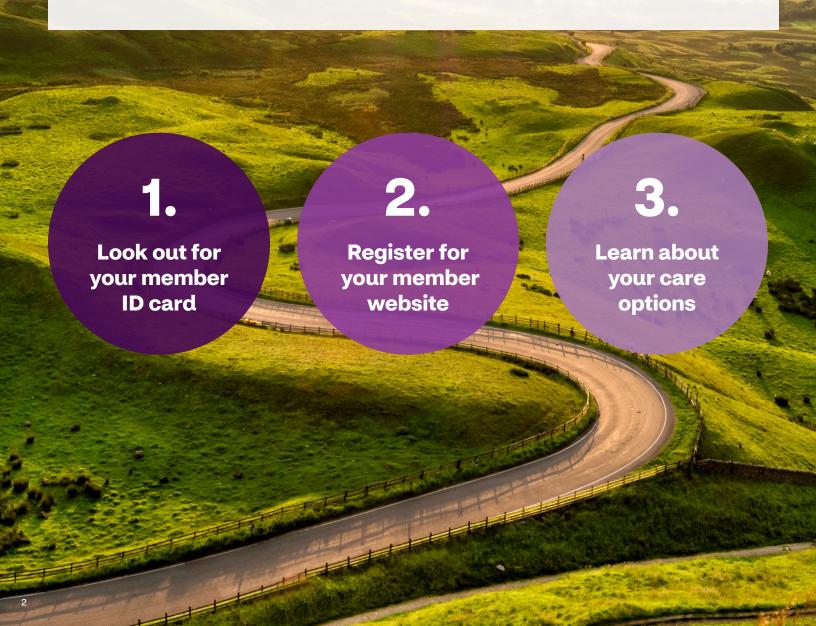


# Welcome to Aetna International

### Let's get started

Around the world and every day, people just like you chose to pursue their health and wellness journey with us. Wherever your journey takes you, we'll be right there.

Get off to a great start by following these three steps:



# Step 1

### Look out for your member ID card

### To-dos



Keep an eye out for your ID card; it will be coming in the mail



Always keep your ID card with you so you have it when you need it



Present your ID card every time you receive care



Please note, the appearance of your ID card may vary depending on your location.

# Did you know?

Member Services are available 24/7. They can communicate in over 240 different languages. To reach them, call the number on the back of your member ID card.

# Step 2

# Register for your member website at AetnaInternational.com

Your personalized, secure member website is fast and easy to use on any device. Once you register for the site and log in you'll be able to:



View your ID card



Search for doctors and hospitals



Access your plan documents



Find health and wellness tools and resources



Track and submit your claims

# Register today in three easy steps!

- Go to AetnaInternational.com, click "Log In / Register"
- Under "Don't have an Account" click "Register"
- Fill in the required information and make sure to select "Aetna International Plan Member" as your plan type

### Next, get the apps

Once you're registered on the member website, download the apps to your phone and use them wherever you are.



# Use the International Mobile app to:

- · Submit your claims
- Search for doctors and hospitals
- Find forms, health care resources and more

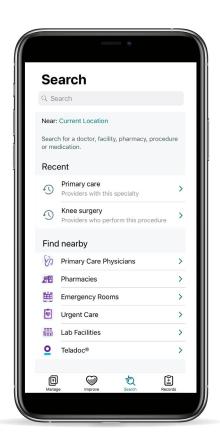


#### Use the Aetna Health<sup>sM</sup> app to:

- · Submit and track your claims
- · Access your digital ID card







# Step 3

### Know where to go for care



## When you're outside the U.S.



### **Direct pay arrangements**

Aetna International has direct pay arrangements with health care providers around the globe. This means, when you receive care, the bills are sent to us to take care of directly. If any copay or coinsurance is due from you, they'll ask you for it at the time of service or send you a bill afterward.

To ensure a smooth direct pay process:

- 1. Contact us at least five days before your appointment to request a Guarantee of Payment (GOP)
- 2. Show the GOP and your member ID card at your appointment

Remember, in emergency situations, get the care you need first.



### How to find care

We have developed partnerships with accredited health care providers around the world. When you're outside the United States, we recommend seeing a direct pay provider, but we can still issue a GOP if you choose not to. This helps guarantee procedures will be covered and your provider will settle the charges with us.

To search for direct pay providers log in to your member website at AetnaInternational.com and choose "Find health care."



### International Care Management team

When you're outside the United States and have questions about your health, you can call our care management team to get answers. These clinicians are available around the clock to help with:

- · Finding doctors and hospitals in your specific region
- Providing culturally-appropriate care recommendations
- · Coordinating and supervising emergency medical evacuations
- Offering support in multiple languages
- · Getting medical devices or prescription medications



#### Telehealth through vHealth

Whatever questions or concerns you have about your physical health, experienced doctors are available to speak to you wherever you are in the world, 24/7. You can also get support for your mental health too, if you're experiencing emotional symptoms like stress, anxiety, changes in mood, or negative thinking patterns. Call +442034992851 or visit vhealth-teladochealth.com to get started.



When you receive care, you may need to pay at the time of service and then submit a claim for reimbursement.

#### Before you submit your claim

- Submit your claim no later than December 31 of the following year from the day of your treatment
- Have all supporting documents on hand, including original receipts, certificates and X-rays
- Put your member ID number on each document you submit
- Be ready to provide complete details of your visit, including the reason for it and a description of services provided
- Know what currency and method check, wire
  or electronic funds transfer (EFT) you'd like to be
  reimbursed in. (We don't charge processing fees for
  EFT, wire transfers or direct deposits, but your bank
  might, so make sure you check.)

#### How to submit a claim


- 1. Log in at AetnaInternational.com
- 2. Click "My Claims," then select "New claim" to be taken to your online claim form. It's prefilled with as many details as we have.
- 3. Complete the online form
- 4. Scan and upload your receipts
- 5. Select your preferred currency and method of reimbursement in the "Payment Details" and "Banking" sections on your claim form
- **6.** Submit your claim, noting your reference tracking number to check your claim status

After being submitted, your claim will show up in the claim center section under "Online submission history." Keep your original receipts in case they're needed for verification purposes.

You can also submit a claim by mail or fax. But, you'll usually get your money faster by submitting your claim electronically.

#### How to track your claim

- Log in at **AetnaInternational.com** and select "My Claims"
- Select "Check claim status." You'll be taken to a screen where you can view the status of your claims and your Explanation of Benefits.



Aetna® is a trademark of Aetna Inc. and is protected throughout the world by trademark registrations and treaties. Plans and programs are underwritten or administered by Aetna Life & Casualty (Bermuda) Ltd. or Aetna Life Insurance Company (Aetna).

Aetna does not provide care or guarantee access to health services. Not all health services are covered, and coverage is subject to applicable laws and regulations, including economic and trade sanctions. See plan documents for a complete description of benefits, exclusions, limitations and conditions of coverage. Teladoc® and Teladoc physicians are independent contractors and are not agents of Aetna. Visit Teladoc.com/Aetna for a complete description of the limitations of Teladoc services. Teladoc, Teladoc Health and the Teladoc Health logo are registered trademarks of Teladoc Health, Inc. Apple, the Apple logo and iPhone are trademarks of Apple Inc., registered in the U.S. and other countries. App Store is a service mark of Apple Inc. Google Play and the Google Play logos are trademarks of Google LLC. While only your doctor can diagnose, prescribe or give medical advice, the International Care Management team can provide information on a variety of health topics. Information is believed to be accurate as of the production date; however, it is subject to change. For more information, refer to AetnaInternational.com.